

2007

### Overview of the San Mateo County Public Safety Communications Center

### **Customers/Call Volume and Staff**

Public Safety Communications (PSC) serves all branches of emergency first response including Law Enforcement, Fire and Paramedic services, in a consolidated operation. Primary agencies served 24 hours a day, seven days a week are:

- San Mateo County Sheriff's Office
- East Palo Alto Police Department
- Half Moon Bay Police Department
- Broadmoor Police Protection District
- Millbrae Police Department
- All fire service agencies in the County
- Countywide Paramedic Services (contract with AMR)

After hours and part-time dispatch customers include: Peninsula Humane Society, County Public Works (Water, Roads, Sewer), County Parks, County Coroner, County Probation, County Narcotics and Vehicle Theft Task Force and other allied agencies. PSC coordinates communications during law mutual aid incidents by managing countywide pursuits, road blocks, tactical alerts, the Child Abduction Protocol and the Airport Closure Plan. Additionally, several special details involving multiple agencies are managed by the Center including: State Office of Traffic Safety Details such as Avoid the 23, Car seat Check Campaigns, Seat Belt Task Forces, etc. PSC also staffs a dispatcher to support the countywide Gang Task Force. The Center fields over **270,000** calls for service and employs 58 staff.

#### **Performance Standards and Training**

The Center's performance is closely monitored and reports performance measures to the County Board of Supervisors quarterly. Standards include processing of high priority calls for service within established timeframes and customer satisfaction. The Center continually meets the call processing standards and rates over 99% in customer satisfaction. In addition to these standards, PSC dispatch staff have job-related performance standards which are used during the performance evaluation process as well as compliance standards (95% or above) for Emergency Medical Dispatch services.

New employees attend a nine month in-house training program which is a combination of classroom and on-the-job training. This program has been recognized by the State as a progressive and successful program and used as a model for other communications centers. Mandatory in-service 'continued education' is conducted each month to keep dispatch staff current in customer agency operations.

### Overview of the San Mateo County Public Safety Communications Center

### State-of-the-Art Technology

Public Safety Communications operates various technologies to assist the dispatcher with rapid dispatch of emergency personnel. PSC recently upgraded to new hardware operating on a Northrop Grumman Computer Aided Dispatch (CAD) System (formerly PRC) which enables the dispatcher to enter calls for service, provide deployment recommendations, and tracking of units. This upgrade will maintain a system availability rate of 99.9% per year. The CAD system interfaces, supports and is maintained by PSC, to include the following:

- Mobile Data Systems using the Northrop Grumman Mobile Client Software
- CAD incident/case transfer to multiple record management systems including Tiburon, Sunpro, and Fire House.
- Alpha-numeric paging
- Automatic reception of alarms from the Radionics alarm receiver to include residential and commercial alarm systems
- Community-based data management for each customer, to include:
  - o Patrol Beat definitions for reporting purposes
  - Premise history
  - Common place names (i.e. Joe's Market)
  - Briefing notes to ensure important information is passed along from shift to shift in an automated format
- Graphical mapping
- 120 telephone line, touch screen telephony system
- Touch-Screen Motorola Radio Controllers and Trunked Radio System
   Other equipment used in the Center includes the County's Paging Terminal, the
   Countywide Electronic Tracking System (used in Bank Robbery Apprehension), a
   regional Hospital Availability System and many others. Additionally, PSC will be installing
   an upgraded telephone system which will allow for wireless 9-1-1 calls to be received
   directly to our Center in the Fall 2007.

#### **Quality Assurance and Improvement**

PSC provides feedback to its employees about their performance. Two formal programs exist where tape recording audits are conducted, performance measured and feedback given to individuals on a monthly basis. The Emergency Medical Dispatch program enjoys a rating of 98% in protocol compliance, while the Law Enforcement Mutual Communications program has just commenced this year. The outcome of these programs is dispatcher competency, confidence and improved service to the public and customers.

### Overview of the San Mateo County Public Safety Communications Center

### **Unique and value-added features**

- PSC is the only Communications Center in the County that has the ability to manage a
  multi-discipline incident (police, fire and medical) for five agencies (Broadmoor,
  Sheriff's jurisdiction, Half Moon Bay, Millbrae and East Palo Alto), resulting in overall
  efficiency, accuracy and expedited service to all.
- Field Communications Teams respond to greater alarm fires and SWAT call-outs
- Staff are allowed to cross-train on all radios (police, fire, medical) or remain "specialists" in either Law or Fire/EMS dispatching
- A Fire/EMS Back-up Dispatch Center has been established in the events where the Hall of Justice Communications Center requires evacuation or experiences failure

#### **Accolades**

- Awarded "Center of Excellence" from the National Academy of Emergency Dispatch
- Received the Governors Award for Individual Excellence in Training from POST for development of Weapons of Mass Destruction course
- Recognized for outstanding performance by the Local Hero's Award by the State 9-1-1 for Kids Program
- Recognized for outstanding performance by the U.S. Marshall's Office
- Recognized by the State Office of Traffic Safety for services rendered for Special Details

#### **General Center Statistics:**

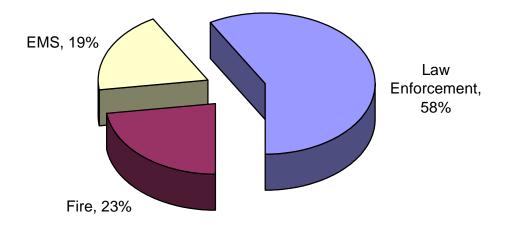
Total Messages Processed					
System	Input Outpu				
CAD	56,798,483	141,884,318			
DBS	38,283,141	70,565,396			
MSS	968,1104	440,901			
Total	104,762,728	212,890,615			



System Statistics				
System	Total			
MST Button Pushes	864,018			
Sunpro/FireHouse Messages	57,395			
Alpha Paging Messages	1,776,937			
Web Paging Messages	54,823			
CAD Faxes	10,814			
EMSystem Messages	702,859			
CAD Email Messages	34,527			
Zetron 25 Alerts	65,333			
Zetron 26 Messages	4,962,359			
ProQA Messages	134,114			
RIMS Messages	723,541			
Trunking Messages	1,967,109			
Total Messages Processed	11,353,829			

CAD Availability	99.98%
MSS Availability	99.95%

### **Incident Breakdown by Class**



### **Incoming Telephone Statistics**

<u>Month</u>	Number of Calls <u>Fire/EMS Dispatchers</u>	Number of Calls Law Dispatchers	Total Calls
January	19,186	14,829	34,015
February	17,170	14,489	31,659
March	18,749	15,907	34,656
April	17,556	16,155	33,711
May	18,065	17,168	35,233
June	17,610	17,412	35,022
July	18,327	19,158	37,485
August	17,518	16,186	33,704
September	18,420	14,918	33,338
October	18,267	15,019	33,286
November	16,316	14,014	30,330
December	17,586	15,593	33,179
Totals	214,770	190,848	405,618

#### 911 Calls Received:

Law Enforcement: 22,719

Fire: 4,994

EMS: 25,464

#### **Telephone Call Summary:**

Busiest day of week: Monday – 560 average (Law)

Thursday – 639 average (Fire/EMS)

Busiest hour of day: 17:00 – 36 average (Law)

13:00 – 34 average (Fire/EMS)



### **Incidents by Agency by Month**

Agency	<u>Jan</u>	<u>Feb</u>	<u>Mar</u>	<u>Apr</u>	<u>May</u>	<u>Jun</u>	<u>Jul</u>	Aug	<u>Sep</u>	<u>Oct</u>	Nov	<u>Dec</u>	<b>Total</b>
DPW	69	71	52	64	65	78	55	48	56	85	75	82	800
EMS	3,677	3,272	3,631	3,363	3,610	3,484	3,392	3,642	3,519	3,573	3,440	3,834	42,437
ESF	380	367	332	353	318	347	311	367	349	348	352	416	4,240
PHS	232	210	278	299	425	448	428	373	394	368	284	240	3,979
Sub Total	4,358	3,920	4,293	4,079	4,418	4,357	4,186	4,430	4,318	4,374	4,151	4,572	51,456
BIF	35	33	34	46	57	46	46	36	35	42	36	37	483
CCF	369	303	290	329	346	344	320	328	335	365	355	380	4,064
CLF	58	54	58	46	80	65	50	68	53	55	63	74	724
COF	157	137	158	136	138	124	182	158	142	138	116	166	1,752
DCF	577	467	538	502	536	537	499	512	460	469	459	554	6,110
FCF	223	205	184	192	186	220	180	174	184	201	173	193	2,315
FMA	136	145	142	147	113	138	136	133	136	154	112	84	1,576
HMF	189	144	184	166	155	166	179	184	187	184	191	190	2,119
MLF	207	189	210	171	158	166	180	178	181	176	171	189	2,176
MNF	707	591	642	650	630	635	632	684	685	678	665	670	7,869
PIF	204	173	189	211	222	238	203	198	212	238	177	230	2,495
RCF	698	624	665	612	655	605	640	682	667	648	625	653	7,774
SBF	266	264	338	243	293	249	263	284	251	248	287	282	3,268
SCF	385	340	360	350	372	345	343	385	381	351	365	355	4,332
SMF	731	583	691	613	622	668	636	710	680	659	674	726	7,993
SOF	469	444	457	436	445	463	408	450	458	459	448	495	5,432
WOF	136	127	140	126	133	136	125	139	164	152	136	140	1,654
Sub Total	5,547	4,823	5,280	4,976	5,141	5,145	5,022	5,303	5,211	5,217	5,053	5,418	62,136
BRD	550	609	687	662	841	778	807	772	785	952	878	959	9,280
EPA	2,955	2,725	3,074	2,810	3,055	2,852	3,226	2,832	2,617	2,932	2,621	2,842	34,541
HMB	902	856	984	894	1,018	1,124	1,224	1,203	1,120	1,286	1,103	1,055	12,769
LMA	958	801	985	877	1,079	942	1,061	945	819	918	817	1,073	11,275
MLB	1,675	1,480	1,652	1,490	1,918	1,737	1,735	1,752	1,576	1,719	1,610	1,523	19,867
SOS	4,626	4,177	4,978	4,568	5,099	5,161	5,138	4,923	5,061	5,005	4,832	4,702	58,270
SPL	432	198	473	335	306	1,131	737	1,016	559	226	259	861	6,533
TRA	492	590	599	445	473	520	661	614	577	548	495	542	6,556
Sub Total	12,590	11,436	13,432	12,081	13,789	14,245	14,589	14,057	13,114	13,586	12,615	13,557	159,091
Total	22,495	20,179	23,005	21,136	23,348	23,747	23,797	23,790	22,643	23,177	21,819	23,547	272,683

Page 7 of 24 February 21, 2008

### **EMS Specific Statistics:**

Number of Hospital Transports					
Peninsula	6,746				
Kaiser South City	3,799				
Stanford	3,772				
Seton	3,591				
Kaiser Redwood City	2,800				
County General	2,795				
Sequoia	2,501				
County General Psychiatric	485				
VA Palo Alto	290				
San Francisco General	287				
Mills	210				
Peninsula Psychiatric	207				
Out of County	104				
Seton Coastside	63				
First Chance North	1				
Total	27,651				

Number of Helicopter Dispatches				
LifeFlight	81			
Calstar	27			

Number of MCI's				
Level 1	29			
Level 2	2			
Level 3	1			



EMD Pre-Arrival Statistics:				
Sequence	Count			
Airway / Arrest - Infant	28			
Airway / Arrest - Child	59			
Airway / Arrest - Adult	1,753			
Choking – Infant, Child, Adult	177			
Childbirth	29			
Tracheotomy Airway / Arrest	0			
AED Support	1			
Total sequences provided	2,047			

24 Hour Unit Responses					
Unit	Total Runs				
301	3,621				
107	3,045				
403	2,125				
R63	2,025				
R61	1,781				
440	1,471				

Top 20 VSU Responses				
Unit	Total Runs			
265	1,532			
160	1,464			
262	1,426			
263	1,417			
261	1,386			
264	1,344			
266	1,314			
114	1,305			
111	1,193			
108	1,184			
368	1,180			
166	1,157			
112	1,136			
367	1,119			
284	1,071			
370	1,063			
189	1,048			
285	963			
187	955			
282	892			

Chute Times				
Unit	Avg. Time			
189	00:30			
369	00:30			
211	00:31			
187	00:32			
282	00:32			
284	00:32			
166	00:33			
208	00:33			
285	00:33			

Chute Times	
Unit	Avg. Time
214	00:34
286	00:34
266	00:36
368	00:36
370	00:36
112	00:37
169	00:37
188	00:37
261	00:37
264	00:37
283	00:37
111	00:38
160	00:38
263	00:38
301	00:38
108	00:39
186	00:39
281	00:39
265	00:40
269	00:40
367	00:40
114	00:41
287	00:42
262	00:43
302	00:43
212	00:44
441	00:45
107	00:46
510	00:46
403	00:48
512	00:51
440	00:52
R61	01:12
R63	01:12



Special Unit Responses	
Unit	Total Runs
510	1,553
511	19
512	927

### **Miscellaneous EMS Statistics:**

Average "time on task" 42 minutes 21 seconds

Incidents by Zones	
Zone	Runs
1U	9,579
2U	12,814
3U	8,102
4R	91
4U	5,724
5N	191
5R	349
5U	1,262
6U	3,904
Unknown	114

Top EMS Incident Types	
Туре	Total
Medical Aid PD Request Code 3	5,310
Unable To Complete EMD Process	2,578
Severe Respiratory Distress	2,450
Traffic Accident PD Request C3	2,416
Phlebotomy Request	1,772
Medical Aid PD Request Code 2	1,679
Fall Possibly Dangerous	1,601
Fainting - Not Alert	1,299
Psych PD Req Code 2	1,045
Sick Call-No Priority Symptoms	951
Unconscious	930
Single Fainting -Alert Over 35	898
Severe Resp Distress - Asthma	844
Fall Victim Non Dangerous Inj	759
Vehicle Collision W/Injuries	705
Psych PD Req Code 2-Bls Assist	642
Fall Victim Public Assist	577
Unk Problem - Medical Alert	536
Continuous Or Multiple Seizure	527
EMS Information Advisement	527
Sick Person Not Alert	521
Chest Pain Clammy	471
C/P Severe Respiratory Distres	432
Fall Victim Unknown Status	430
Arrest Not Breathing	427

### Fire Specific Statistics:

Battalion Chief Responses	
Unit	Total Runs
BC3	965
BC1	797
BC4	705
BC17	612
BC5	582
BC8	510
BC6	501
BC2	431
BC9	418
BC20	341
BC10	321
BC18	263
BC16	219
BC11	123
BC19	112
BC15	67
BC13	42
BC12	25

Top Fire Chief Responses	
Unit	Total Runs
CH20B	17
CH17A	12
CH8	11
CH1	7
CH4	6
CH20C	5
CH3	5
CH6	5
CH8A	7
CH1B	3
CH5A	3

Truck Responses	
Unit	Total Runs
T13	1,415
Т9	1,247
Q62	943
T1	921
T51	877
Q65	793
T95	766
T34	747
T21	663
T28	625
T85	78
Q40	7
T109	3

Fire Buffs Responses	
Unit	Total Runs
SUP14	16
SUP20	14
SUP23	7
SUP65	7
SUP12	1

IDT Responses	
Unit	Total Runs
COM47	30
COM32	14
COM81	5
COM2	2
COM59	2
COM76	2
COM80	1



Miscellaneous Units	
Unit	Total Runs
R57	197
RS7	146
R56	67
HM30	28
HM13	18
WT8	16
BS17	13
WT57	13
WT56	10
BS9	8
BR95	8
BOAT11	6
AB1	6
R40	5
BS86	5
BOAT28	4
WT58	2
BS61	1

Prevention Responses	
Unit	Total Runs
PR5A	24
PR3C	23
PR20E	19
PR1C	18
PR3	18
PR20D	17
PR3A	17
PR4	17
PR8D	17
PR8E	16
PR20A	9
PR3B	9
PR1D	8
PR5	8
PR6	8
PR8	4
PR8A	2
PR8C	1

EMS Coordinator Responses	
Unit	Total Runs
MED20	21
MED11	20
MED2	19
MED19	17
MED8	17

Training Coordinator							
Unit Total Runs							
TO3	13						
TO5	6						
TO17	4						
TO9	2						
TO1	1						



Total Engine Response						
Unit	Total Runs					
E2	2,091					
E10	2,086					
E9	2,019					
E51	1,862					
E37	1,758					
E92	1,709					
E24	1,603					
E34	1,560					
E63	1,499					
E94	1,478					
E26	1,441					
E23	1,437					
E21	1,418					
E1	1,409					
E95	1,388					
E14	1,366					
E61	1,362					
E91	1,228					
E71	1,219					
E40	1,207					
E72	1,150					
E6	1,146					
E11	1,139					
E15	1,124					
E64	1,100					
E52	1,033					
E4	1,028					
E77	1,007					
E36	976					
E16	950					
E25	903					
E29	886					
E5	806					
E28	788					
E12	766					
E32	730					
E3	709					
E41	674					
E35	670					
E7	662					
E38	645					
E86	641					

Total Engine Response						
Unit	Total Runs					
E20	638					
E8	605					
E81	536					
E44	503					
E18	492					
E93	485					
E27	470					
E17	442					
E33	434					
E19	359					
E217	334					
E58	331					
E59	242					
E62	214					
E65	52					
BE357	39					
BE85	38					
BE57	37					
BE356	25					
BE55	23					
E1765	22					
BE56	21					
E13	14					
BE285	14					
E1771	10					
E1775	7					
E1782	6					
E141	4					
BE151	3					
E1762	3					
E1767						
BE110	2					
E1760	2					
E1784	2					
E317	2					
E31	1					



Responses	by District
District	Count
FS02	2,234
FS09	2,170
FS10	2,114
FS51	1,927
FS37	1,860
FS92	1,745
FS24	1,587
FS34	1,557
FS63	1,443
FS26	1,391
FS23	1,383
FS21	1,356
FS61	1,259
FS01	1,219
FS40	1,200
FS13	1,192
FS94	1,180
FS72	1,174
FS95	1,159
FS71	1,106
FS15	1,057
FS06	1,045
FS14	1,030
FS91	992
FS52	907
FS11	903
FS29	892
FS62	843
FS64	843
FS04	810
FS28	750
FS36	685
FS25	680
FS86	646
FS07	632
FS08	610
FS35	595
FS65	539
FS20	534
FS77	533
FS32	532
FS05	528
FS12	519

Responses by District							
District	Count						
FS16	493						
FS03	490						
FS41	478						
FS18	446						
FS93	417						
FS27	409						
FS81	396						
FS44	365						
FS38	346						
FS17	345						
FS33	284						
FS58	203						
FS59	168						
FS57	143						
FS19	137						
FS56	69						
FS55	57						
DF21	28						



Best Chute Times						
Unit	Avg. Time					
BC12	00:13					
BC13	00:16					
BC19	00:34					
BC15	00:39					
Q62	00:56					
E41	01:01					
E81	01:02					
BC11	01:03					
E8	01:03					
E32	01:05					
E7	01:06					
E40	01:06					
E71	01:06					
E94	01:09					
R56	01:10					
E44	01:10					
E10	01:10					
RS7	01:11					
E12	01:11					
BC2	01:12					
PQ62	01:12					
E35	01:13					
E28	01:13					
BC3	01:14					
E64	01:14					
E62	01:15					
BC20	01:15					
BC1	01:15					
E63	01:15					
BE64	01:16					
E72	01:16					
E91	01:16					
E217	01:17					
E19	01:17					
BC16	01:18					
BC18	01:18					
E33	01:18					
E3	01:18					
E6	01:18					
E61	01:18					

Average	County-wide	chute	time	is	1:22

Worst Chute Times						
Unit	Avg. Time					
T85	04:03					
HM30	03:53					
E86	02:42					
PT1	02:40					
BE85	02:39					
E58	02:19					
BE57	02:08					
E93	02:04					
E59	02:01					
BC4	01:54					
BE63	01:53					
BC6	01:43					
PT51	01:43					
BC9	01:42					
E29	01:41					
E27	01:40					
PT21	01:40					
E51	01:40					
R57	01:38					
E11	01:37					
E18	01:36					
PT13	01:33					
E17	01:32					
E52	01:32					
E65	01:31					
T21	01:31					
E21	01:31					
BC10	01:30					
T28	01:29					
E26	01:29					
BC5	01:28					
PT34	01:28					
E77	01:27					
BC17	01:26					
E25	01:26					
E15	01:25					
PT9	01:25					
E92	01:25					
E5	01:24					
E14	01:24					

Average County-wide chute time is 1:22

Most Ru	ns after 2200 hrs
Unit	Total Dispatches
510	1,082
301	782
107	489
E2	418
R63	410
E10	375
E37	371
E92	371
E51	365
E9	357
R61	345
403	341
E24	336
E63	298
E95	288
E26	279
E94	264
E34	263
E21	262
E1	250
440	241
T13	238
E71	235
E14	231
E23	227
E91	226
E61	219
E15	208
E6	198
E72	196
E52	189
E11	188
E77	188
E36	177
E4	173
512	169
E64	169
Q62	167
E40	164
E29	155
T9	153
E5	152

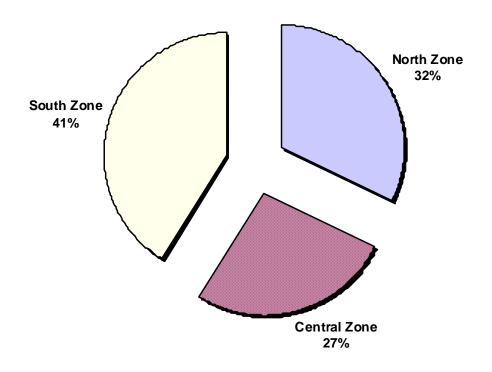


### Number of Incidents per Agency per Alarm Level

Agency / Level	1st	2nd	3rd	4th	5th	6th	7th	8th	Total
Brisbane Fire	483								483
Central County Fire	4,059	4	1						4,064
Colma Fire	724								724
County Fire	1,751		1						1,752
Daly City Fire	6,101	9							6,110
Fire Mutual Aid	1,576								1,576
Foster City Fire	2,312	2	1						2,315
Half Moon Bay Fire	2,118	1							2,119
Menlo Park Fire	7,864	5							7,869
Millbrae Fire	2,176								2,176
Pacifica Fire	2,492	2	1						2,495
Redwood City Fire	7,767	5	1	1					7,774
San Bruno Fire	3,264	4							3,268
San Mateo Fire	7,990	3							7,993
South County Fire	4,328	4							4,332
South San Francisco Fire	5,428	2	2						5,432
Woodside Fire	1,653	1							1,654
Total	62,086	42	7	1					62,136



### Fire Incidents by Zone for Year 2007

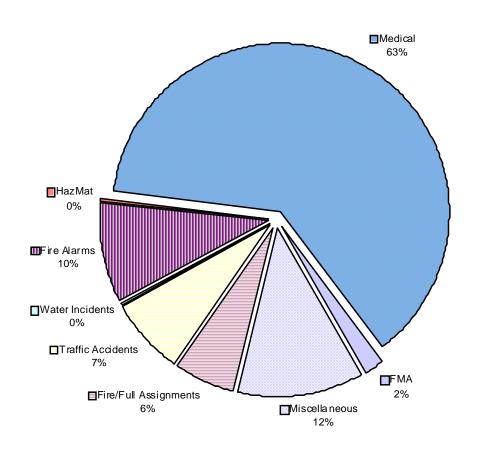


■North Zone ■Central Zone ■South Zone

Page 18 of 24

Revised – February 21, 2008

### Fire Incident Type Breakdown

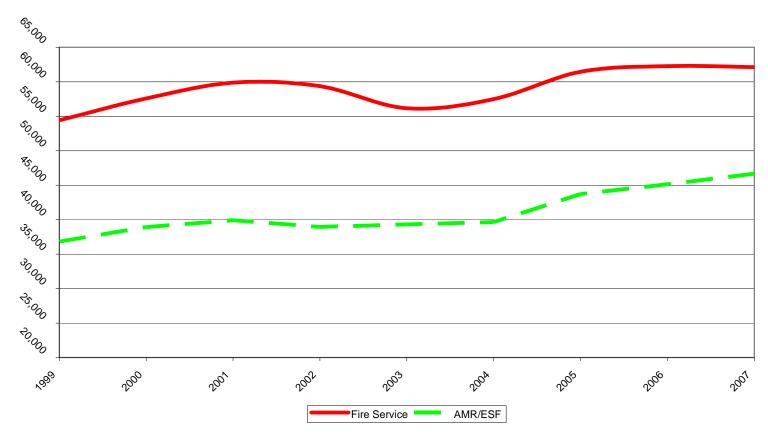


☐Miscellan eous
☐Fire/Full Assignments
☐Traffic Accidents
☐Water In cidents
☐Fire Alarms
☐HazMat
☐Medical
☐FMA

Page 19 of 24

Revised – February 21, 2008

### Fire/EMS Call Volume Comparison





Page 20 of 24

Revised – February 21, 2008

### **Law Enforcement Specific Statistics:**

Number of CLETS/AWS Inquiries by agency:							
Agency	Count						
Broadmoor Police:	21,530						
East Palo Alto Police:	36,432						
Half Moon Bay Police:	9.817						
Law Mutual Aid:	37,758						
Millbrae Police:	18,501						
Sheriff's Office:	125,467						
Special:	15,963						
Transit:	4,997						
Total	260,658						



	CLETS SVS Statistics by Agency for 2006										
Agency	Felony Vehicle	Found Evidence Plate	Impound Vehicle	Lost Vehicle	Missing Person Vehicle	Lost Stolen Plate	Repo Vehicle	Stolen Vehicle	Towed Stored Vehicle	Two Stolen Plates	Total
Broadmoor	0	0	0	0	0	0	3	0	2	0	5
East Palo Alto	0	0	101	0	0	47	166	254	885	0	1,453
Half Moon Bay	0	0	16	0	0	0	18	25	185	0	244
Millbrae	0	0	31	1	0	11	63	75	353	0	534
Sheriff's Office	0	0	90	0	0	23	104	306	954	0	1,477
Totals	0	0	238	1	0	81	354	660	2,379	0	3,713

Total SVS Entries for year 2007: 3,713

Sheriff Beat Activity		
Beat	Total	
10	997	
11	14,996	
20	7,435	
31	5,333	
32	2,353	
40	1,397	
60	2,225	
70	9,550	
80	4,360	
OJ	9,624	
Total	58,270	

East Palo Alto Beat Activity		
Beat	Total	
1	9,425	
2	7,762	
3	10,870	
4	4,892	
OJ	1,592	
Total	34,541	

Millbrae Beat Activity		
Beat	Total	
1	4,157	
2	5,361	
3	4,380	
4	4,278	
OJ	1,691	
Total	19,867	

Half Moon Bay Beat Activity	
Beat	Total
1	8,051
2	4,111
OJ	607
Total	12,769

Broadmoor Police Activity		
Beat	Total	
1	3,665	
2	1,230	
OJ	4,385	
Total	9,280	

Activity Breakdown by Source of Incident		
Agency	Citizen	Field
Sheriff's Office	29,564	28,706
East Palo Alto Police	23,031	11,510
Millbrae Police	11,307	8,560
Half Moon Bay Police	7,487	5,282
Broadmoor Police	2,484	6,796
Transit	2,645	3,911

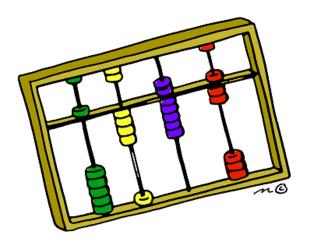
Law Mutual Aid Incidents	
Incident Type	Total
Amber Alerts	1
Code 2000	1
Code 30	0
Code 666	48
Probation Hold Teletypes	157
Tactical Alert Phase I	29
Tactical Alert Phase II	0
Special Details	1,762
SWAT Activations	2

ETS Incidents	
Туре	Total
Signals Received	65
Captures	2



### On Call Statistics:

Agency	Number of Calls
ISD Radio Shop	49
Coroners Office	67
Probation	1,537
D.A.'s Office	170
Environmental Health	29
Judges	817
County Parks	188
County Roads Department	69
County Sewer Department	310
County Water Department	80
Palo Alto Municipal Water	2
Coastside County Water	79
NTF	46
VTTF	31
Sheriff O.E.S.	104
Sheriff's Office Bomb Unit	73
Sheriff's Office Crime Lab	50
Sheriff's Office Major Crimes Unit	84
Sheriff's Office SHOP	11
Sheriff's Office Property Unit	0
Sheriff's Office SFIA	113
Millbrae Detectives	2
Millbrae Public Works	87
East Palo Alto CID	52
East Palo Alto Public Works	5
Millbrae Treatment Plant	23
Millbrae SCADA	3
Woodside Public Works	6
Portola Valley Public Works	1



### **Glossary of abbreviations:**

BIF	Brisbane Fire	MLB	Millbrae Police *	
BRD	Broadmoor Police	MLF	Millbrae Fire	
BRS	Brisbane Police	MSS	Message Switch System	
CAD	Computer Aided Dispatch	MST	Mobile Status Terminals	
CCF	Central County Fire	PAF	Palo Alto Fire	
CLF	Colma Fire	PHS	Peninsula Humane Society	
COF	County Fire	PIF	Pacifica Fire	
DBS	Database System	RCF	Redwood City Fire	
DCF	Daly City Fire	SBF	San Bruno Fire	
DPW	Public Works	scc	Santa Clara County	
EMD	Emergency Medical Dispatch	SCF	South County Fire Authority	
EMS	System	SMF	San Mateo Fire (City of)	
ED A		SOF	South San Francisco Fire	
EPA	East Palo Alto Police	sos	Sheriff's Office	
ESF	South San Francisco EMS	SPL	Special Details	
FCF	Foster City Fire	TRA	Transit Police	
FMA	Fire Mutual Aid	UNK	Unknown	
HMB	Half Moon Bay Police		Woodside Fire	
HMF	Half Moon Bay Fire			
IAF	San Francisco International Airport	* MLB PD began service with PSC or January 31, 2006		



LMA Law Mutual Aid

MCI Mass Causality Incident